


How to update the FULL SCORECARD for a completed match in HRCO cricclubs website?

Notes:

- Captain & Vice-Captain of each team are the default Team Admins and can manage their team.
- All the players of a team should "Register" in the https://cricclubs.com/HRCO website.

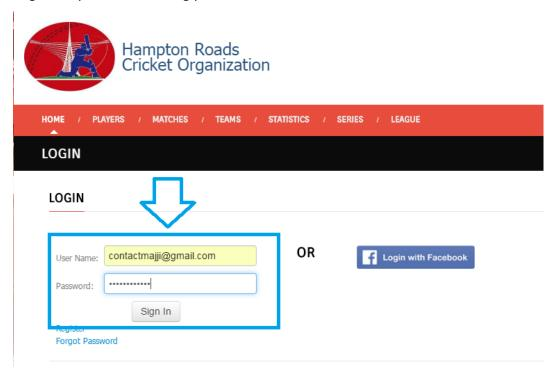
Step-1:

Go to the website: https://cricclubs.com/HRCO and click on "Login" on the top right.



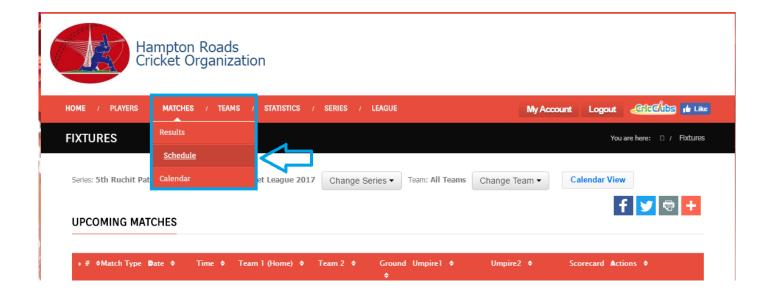
Step-2:

Login into your account using your credentials.



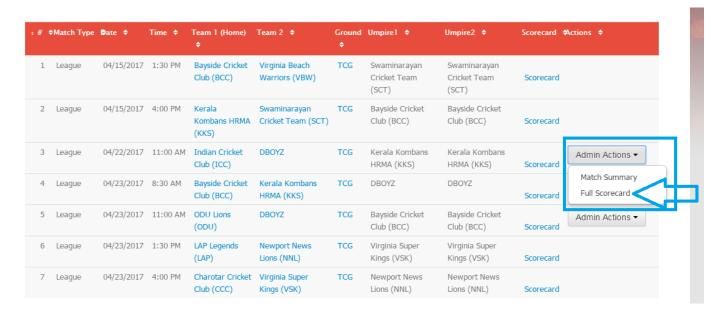
Step-3:

Once you login, click on "MATCHES → Schedule".



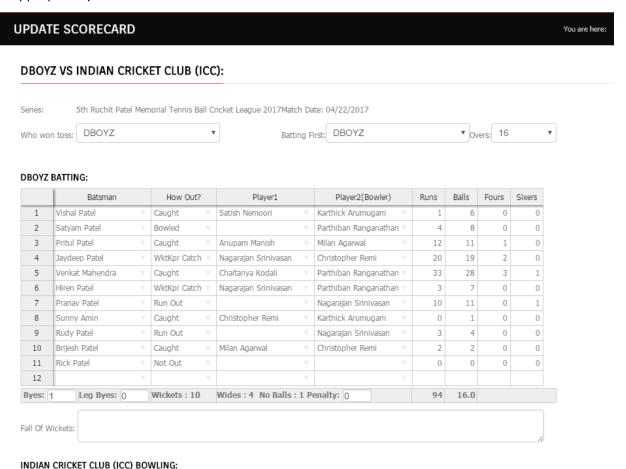
Step-4:

Now, you should see the schedule of the current series. Click on "Admin Actions" tab that appear next to your match and click on "Full Scorecard".



Step-5:

Enter the scorecard of both innings by selecting from the dropdown boxes. Please enter all the fields appropriately.



Step-6:

Once the scorecard is entered properly, click on the "Validate" button at the bottom of the page and it will show you the preview of the scorecard.



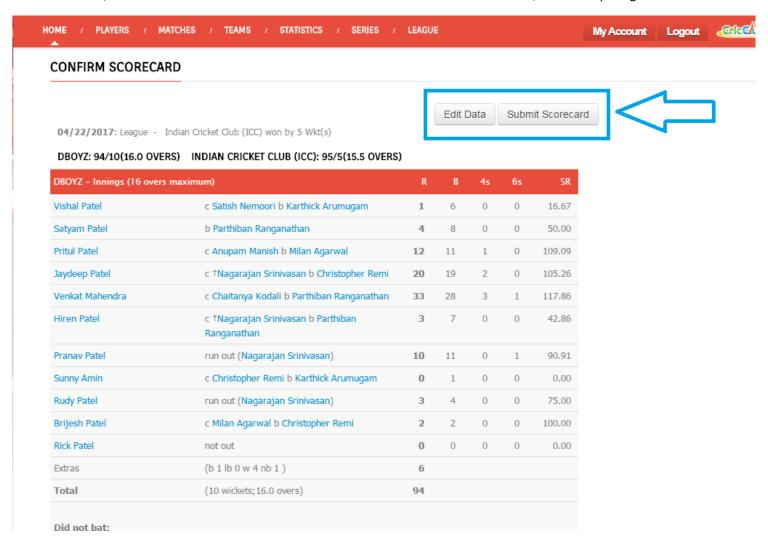
DBOYZ BOWLING:

	Bowler		Overs	Maidens	Runs	Wickets	Wides	No Balls	Hattricks
1	Hiren Patel	∀	2.0	0	6	0	0	0	0
2	Rudy Patel		2.0	0	13	0	1	0	0
3	Jaydeep Patel		3.0	0	18	0	2	0	0
4	Vishal Patel		2.0	0	16	0	0	0	0
5	Venkat Mahendra		3.0	0	17	1	0	0	0
6	Pritul Patel		3.5	0	24	2	0	0	0
7									
8									
9									
10									
11									
		Total	15.5	0	94	3	3	0	0

re 1:	Umpire 2:	
	KK	

Step-7 (FINAL STEP):

Confirm the scorecard by clicking on the "Submit Scorecard" button if everything you entered is correct. If not, click on "Edit Data" button and fix the errors. Once the errors are fixed, follow Step-6 again.



Once the scorecard is updated, the result will show up on the homepage.

Hampton Roads

